

Schematic DFB

with spectrum

## **TOP Wavelengths**

DFB: 1392.0 nm

nanoplus Distributed Feedback Lasers (DFB) are specifically designed for high-precision gas detection using tunable diode laser absorption spectroscopy (TDLAS). Our devices operate reliably in more than 50,000 installations worldwide. For 25 years nanoplus has set the standard for DFB laser technology and is the only manufacturer routinely providing DFB lasers at any wavelength.

## **Key features:**

- **MONOMODE**
- **CONTINUOUS WAVE**
- **ROOM TEMPERATURE**
- MODE HOP FREE TUNING

Any custom wavelength is possible: You tell



Our excellent spectral purity is characterized by a large side mode suppression ratio (SMSR) of > 35 dB, giving your system a low signal to noise ratio against crossinterference.



Overgrowth-free DFB device processing

A narrow linewidth below 3 MHz guarantees ultra-precise scanning of the absorption line feature. The high output power of several mW yields a stronger signal and increases your measurement precision.

Fast and wide wavelength tuning is required for in situ systems. Most customers use a scan rate of 10 kHz and benefit from our very large tuning coefficient.

"Do not change your ideas, let us deliver the laser that fits your application."

We offer various packaging options, e.g. several free space housings including TEC and NTC, fiber coupling, collimation and custom designs. What do you require?

If you require custom specifications, please contact us. Nearly 80 % of our devices are more or less customer-specific. As nanoplus is a fully vertically integrated company, we control the whole process chain from design to packaging. Both nanoplus production facilities are based in Germany. To guarantee consistent product quality we apply a strict and ISO certified quality management system at all levels.



nanoplus DFB lasers on TO66, TO5, TO5.6, c-mount and SM-BTF

Our sales and R&D teams have long-standing experience in developing lasers. They will advise you in your design and realization phase as well as after-sales: We make market leaders!

1854 & 1877 nm 2004.0 nm 2330 & 2334 nm 3240 & 3270 nm 3345 nm HP 3345 & 3375 nm 4524 & 4534 nm 4565 nm HP

5184 & 5263 nm

WAVELENGTH

760.8 nm

1278.8 nm

1392.0 nm

1512.2 nm

1742.0 nm

1560 - 1590 nm

1651 & 1654 nm



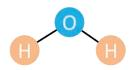




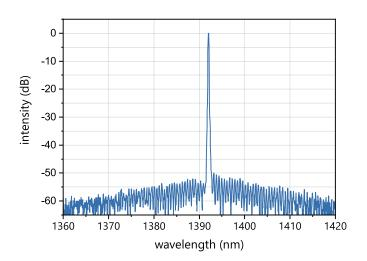


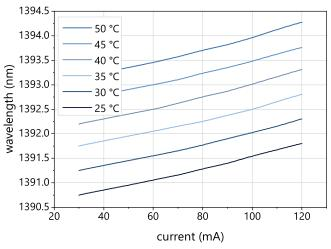


## **Superior Specifications:** 1392.0 nm



This data sheet reports performance data of a **sample nanoplus DFB laser at 1392.0 nm with enhanced specifications.** Standard specifications are available at: <a href="mailto:nanoplus.com/DFB/1300nm-1650nm">nanoplus.com/DFB/1300nm-1650nm</a>. These lasers are particularly suitable for water vapour (H<sub>2</sub>O) detection.





Typical room temperature cw spectrum of a nanoplus DFB laser at 1392.0 nm

Typical mode hop free tuning of a nanoplus DFB laser at 1392.0 nm by current and temperature

electro-optical characteristics	symbol	unit	min.	typical	max.
operating wavelength (at T <sub>op</sub> , I <sub>op</sub> )	$\lambda_{\sf op}$	nm		1392.0	
optical output power (at $\lambda_{op}$ )	$P_{op}$	mW		8	
operating current	l <sub>op</sub>	mA		70	
operating voltage	$V_{op}$	V		2	
threshold current	l <sub>th</sub>	mA	10	25	30
side mode suppression ratio	SMSR	dB		> 35	
current tuning coefficient	C	nm / mA	0.01	0.02	0.03
temperature tuning coefficient	$C_{T}$	nm / K	0.07	0.10	0.14
operating chip temperature	$T_{op}$	°C	+20	+25	+50
operating case temperature*	$T_{c}$	°C	-20	+25	+50
storage temperature*	$T_{s}$	°C	-40	+20	+80

## packaging

\* non-condensing

TO5 with TEC and NTC, black cap, AR coated window

TO56 without TEC or NTC, sealed, window

c-mount without TEC or NTC

butterfly package with TEC and NTC, SM or PM fiber, FC/APC connector

chip on carrier without TEC, with NTC

Technical drawings & accessories are available at: nanoplus.com/packaging

Please contact <a href="mailto:sales@nanoplus.com">sales@nanoplus.com</a> for customized specifications, quotes and further questions.

Visit our website for technical notes, application samples or literature referrals.